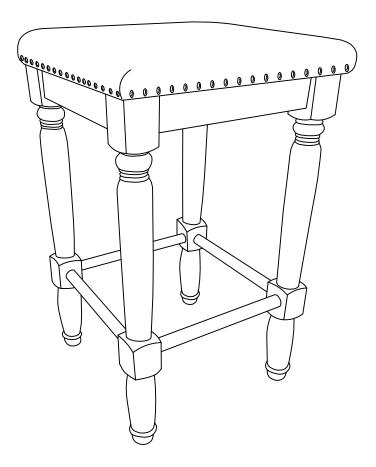
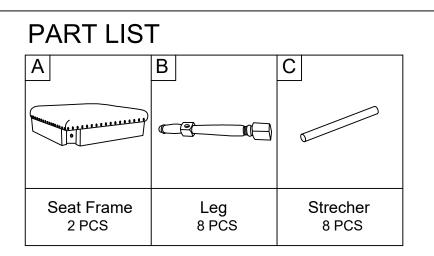


Counter Stool CF502126





HARDWARE LIST

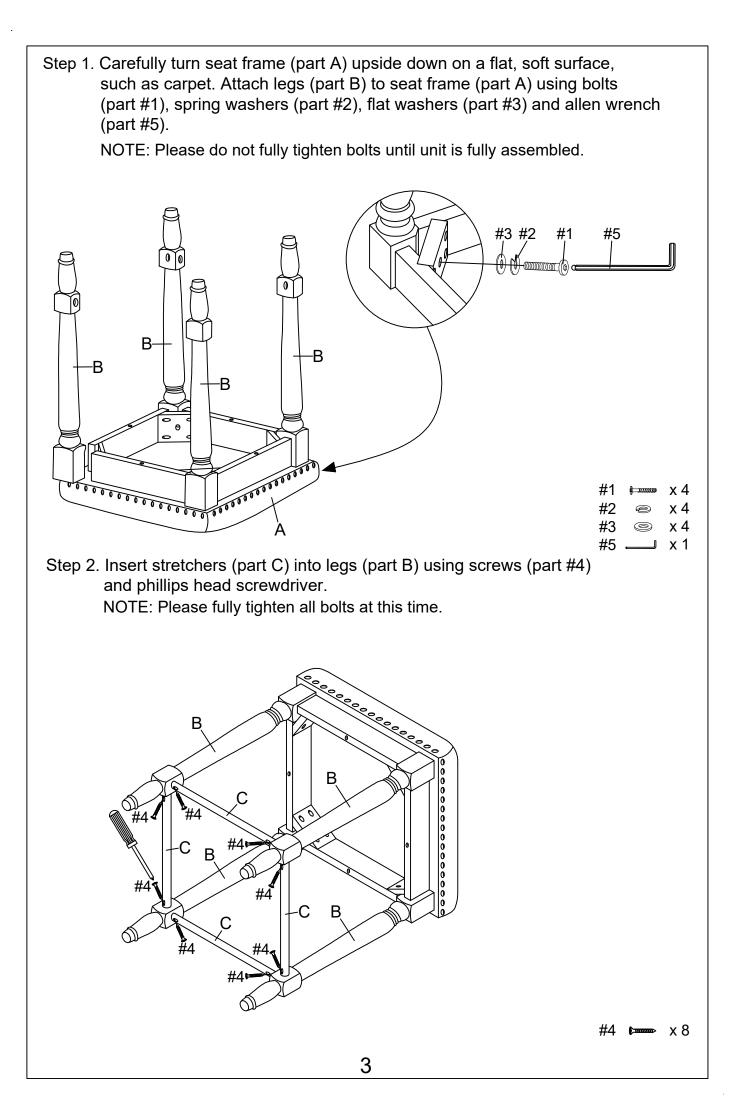
#1	#2	#3	#4	#5
0	Ð	\bigcirc		
M8 x 50mm			M4 x 38mm	M5
Bolt 8 PCS (Extra 2)	Spring Washer 8 PCS (Extra 2)	Flat Washer 8 PCS (Extra 2)	Screw 16 PCS (Extra 2)	Allen Wrench 1 PC

ADDITIONAL TOOLS (Not Provided)

Note: It is not recommended to use power tools during assembly.

Philli

Phillips Head Screwdriver



Step 3. Carefully turn unit upright. Repeat steps 1-2 to assemble remaining stool.

